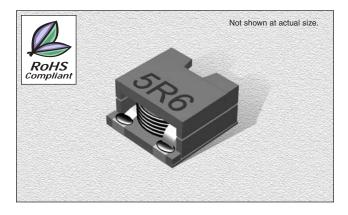
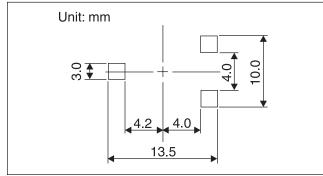
CTEP125HF Series From 1.0 μH to 7.2 μH



CHARACTERISTICS

Description: SMD shielded power inductor
Applications: Power supplies for VTR, OA equipment, LCD televisions, PC notebooks, portable communication equipment, DC/DC converters, etc.
Operating Temperature: -30°C to +100°C Inductance Tolerance: ±20%
Testing: Tested on a HP4285A at 100 KHz , 0.25Vrms , 0Adc Packaging: Tape & Reel
Marking: Parts are marked with inductance code
Miscellaneous: RoHS Compliant.
Additional Information: Additional electrical & physical information available upon request
Samples available. See website for ordering information.

PAD LAYOUT



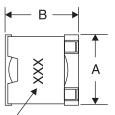
SPECIFICATIONS

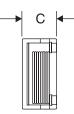
Parts are available in ±20% only. * This indicates the value of current when the inductance is over 75% of the nominal value.

Part Number	Inductance (μH ±20%)	L Test Freq. (kHz)	DCR Max. (mΩ)	*Current (A)
CTEP125HF-1R0	1.0	100	2.5	20
CTEP125HF-1R8	1.8	100	3.4	15.3
CTEP125HF-2B8	2.8	100	5.4	12.3
CTEP125HF-4R0	4.0	100	8.0	10.3
CTEP125HF-5R6	5.6	100	11.4	8.8
CTEP125HF-7R2	7.2	100	13.5	7.8

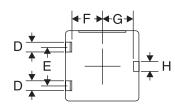
PHYSICAL DIMENSIONS

Size	Α	В	C Max.	D	E	F	G	Н
mm	12.5±.4	12.5±.4	5.6	2.6±.2	7.0±.2	4.0±.2	4.2±.2	2.5±.2
inches	.50±.02	.50±.02	.22	.10±.01	.28±.01	.16±.01	0.17±0.1	.10±.01

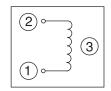




Marking (Inductance Code)



Connection(Bottom View)





09.19.06